

File Name: bunn tb3q parts manual.pdf Size: 1769 KB Type: PDF, ePub, eBook Category: Book Uploaded: 13 May 2019, 15:24 PM Rating: 4.6/5 from 584 votes.

### Status: AVAILABLE

Last checked: 1 Minutes ago!

In order to read or download bunn tb3q parts manual ebook, you need to create a FREE account.

**Download Now!** 

eBook includes PDF, ePub and Kindle version

<u>] Register a free 1 month Trial Account.</u>
<u>] Download as many books as you like (Personal use)</u>
Cancel the membership at any time if not satisfied.

**Join Over 80000 Happy Readers** 

### **Book Descriptions:**

We have made it easy for you to find a PDF Ebooks without any digging. And by having access to our ebooks online or by storing it on your computer, you have convenient answers with bunn tb3q parts manual . To get started finding bunn tb3q parts manual , you are right to find our website which has a comprehensive collection of manuals listed.

Our library is the biggest of these that have literally hundreds of thousands of different products represented.

×

# **Book Descriptions:**

# bunn tb3q parts manual

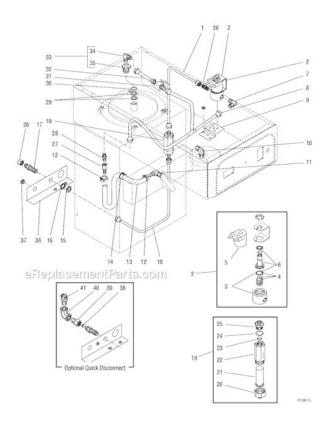


You should have JavaScript enabled in your browser to utilize the functionality of the website Parts Town and 3Wire have joined forces and teamed up with IPC, combining the team you know with the largest inventory in the industry and cuttingedge technology to give you the absolute best experience. Things look a little different, thats true, but you are indeed in the right place. Hi there, welcome to Parts Town. Parts Town and 3Wire have joined forces and teamed up with NDCP, combining the team you know with the largest inventory in the industry and cuttingedge technology to give you the absolute best experience. Parts Town and 3Wire have joined forces and teamed up with SMS, combining the team you know with the largest inventory in the industry and cuttingedge technology to give you the absolute best experience. Hi there! RSCS and Parts Town have joined forces, combining the team you know with the largest inventory in the industry and cuttingedge technology to give you the absolute best experience. Parts Town and 3Wire Foodservice have joined forces. Now youll work with the great team you know, while having access to the largest inventory in the industry and cuttingedge technology. Lets go! Continue to Parts Town What You Can Expect Always Genuine OEM The Most InStock Parts on the Planet Breakthrough Innovations Exceptional Customer Experience Same Day Shipping Ready to get started. Lets go! Continue to Parts Town Looking for beverage equipment parts. Marmon Link is the new home for genuine OEM parts for the Marmon family of equipment manufacturers. Find beverage dispense parts and accessories, as well as parts for Cornelius, Prince Castle, Silver King, Angelo Po, and Saber King units. Continue to Marmon Link Please try again. Please try again later. Please try again later. No worries, it's really easy. No need to remember another username, you will now use your email address. Its listed below. Once logged in you can view pricing and order these

parts.http://primer-spb.ru/files/delete-file-manually-restart-anticheat.xml

• bunn tb3q parts manual, bunn tb3q parts list, bunn tb3q parts manual, bunn tb3q

parts manual, bunn tb3q parts manual download, bunn tb3q parts manual free, bunn tb3q parts manual online, bunn tb3q parts manual instructions, bunn tb3q parts manual diagram, bunn tb3q parts manual downloads, bunn tb3q parts manual 2017, bunn tb3q parts manual guide, bunn tb3q parts manual.



OK Please try again. Always Available free backorder shipping applies to UPS Ground shipments only. Excludes international orders, UPS Freight orders, consolidated shipments, factory drop ship orders, and ship complete orders. Program details subject to change at any time. No need to type it all again. That just makes things WAY easier. Plus, youll be able to access any discounts or contract pricing that may be available to you. Thats important. The real question is, why wouldnt you log in Everybody loves cookies. Okay, theyre not those kind of cookies, but theyre still great. See DESCRIPTION for possible service replacement. See DESCRIPTION for possible service replacement. SWEETNER SOLENOID AND LINES DESCRIPTION Valve Assy, Solenoid 120V Includes items 25 See DESCRIPTION for possible service replacement. DESCRIPTION Cable Tie, Nylon Lead, Elec 16 AWG BLK 18.0" Control Thermostat to Tank Heater 120V Lead, Elec 16 AWG BLK 18.0". See DESCRIPTION for possible service replacement. Continue to Marmon Link Please try again later. Please try again later. No worries, it's really easy. No need to remember another username, you will now use your email address. Its listed below. Once logged in you can view pricing and order these parts. OK Please try again. We commit to carrying additional stock of these critical items to help ensure they are always available when you need them. No need to type it all again. Shop Online and Parts Ship Today. Call us at 1800 4585593 Find Bunn manuals at Parts Town. Call 8004585593 Not to worry, partstown.com is ready to help. Please place this order and all future international orders there. Please try refreshing the page, or contact us at 800 6262866 if the problem continues. Your selected catalog region indicates that you are outside the U.S. Please change your region to North America U.S. if you wish to check out. For international orders please call us at 1 217 529 6601. BunnOMatic

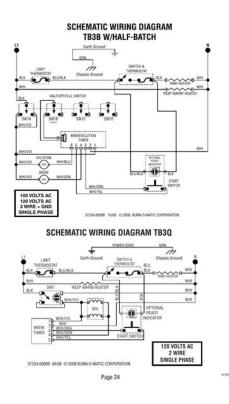
Corp.http://textmakareknutsson.se/upload/image/delete-fbi-virus-manually.xml



"BUNN" warrants equipment manufactured by it as followsPage 3 User Notices INTRODUCTION. This equipment will brew a threegallon batch of fresh tea into an awaiting dispenser. The tea will be. Page 4 Electrical Requirements ELECTRICAL REQUIREMENTS. CAUTION The brewer must be disconnected from the power source until specified in Initial SetUp.CAUTION The brewer must be disconnected from the power source throughout the Initial SetUp. CAUTION The brewer must be disconnected from the power source throughout the initial setup. Page 8 Auto Sweetener Setup AUTO SWEETENER SETUP. CAUTION The brewer must be disconnected from the power source throughout the Initial SetUp, except. Page 9 Adjusting Brew Volumes ADJUSTING BREW VOLUMES. NOTE Check that the brewer is connected to water supply, the tank is properly filled, and. Page 10 Tea Brewing OPERATING CONTROLS. ON Placing the switch in the left position allows the start switch to. Page 11 Cleaning CLEANING. BeverageAir BevLes, Inc. IceOMatic IMI Cornelius, Inc. Montague Moyer Diebel Nemco, Inc. Newco Enterprises, Inc.APW Wyott Atlas Metal Industries AutoFry Automated Equipment LLC AyrKing Corporation Bakers Aid Bakers Pride Belshaw Brothers Berkel Bettcher Industries, Inc. Miroil Moffat, Inc. Montague Moyer Diebel Mr. Induction Nemco, Inc. Newco Enterprises, Inc.We Can Help! 800.837.8327 We Can Help! 800.837.8327 Bunn began manufacturing coffee making equipment for commercial kitchens and restaurants in 1957. Today, the Bunn product line includes coffee makers and grinders, tea brewers, thermal carafes, and other coffee maker parts and accessories. Strong enough to handle the needs of a popular coffee shop and affordable enough to serve a small town diner, Bunn's brewers are made with highquality parts and materials. It's no wonder so many Ohio dining establishments have Bunn coffee machines in their kitchens. These same businesses know that even the best machines need regular cleaning and maintenance.

Roundtheclock use, improper handling, and lack of cleaning can cause parts to wear down and malfunction. That's where we come in. CPS Ohio is trusted as a BunnOMatic OEM replacement parts provider. Our replacement parts are certified by the manufacturer and are always guaranteed to fit. Our inventory of BunnOMatic OEM parts includes everything from warming elements to replacement faucet springs. In addition to our extensive parts inventory, as our name implies, we also employ an expert team of service technicians that can respond to requests from customers across a large geographic area. If your Bunn coffee machine is experiencing problems, our team will

personally visit your establishment and fix them on the spot. Our technicians are welltrained and have decades of combined experience working with Bunn products. We also only use certified Bunn replacement parts that are exact matches to the parts on the machine. Please choose a different delivery location. Our payment security system encrypts your information during transmission. We don't share your credit card details with thirdparty sellers, and we don't sell your information to others. Please try again. Please try again. In order to navigate out of this carousel please use your heading shortcut key to navigate to the next or previous heading. Page 1 of 1 Start over Page 1 of 1 In order to navigate out of this carousel please use your heading shortcut key to navigate a free business account Please try your search again later. Brewing with real tea leaves and steeped the traditional way, BUNN tea brewers deliver the freshly brewed tea taste most customers prefer. The TB3Q offers fast brewing, up to 26.7gallons per hour. This lowprofile model has a compact height of 28.75inch so it fits almost anywhere. From a single cup to a fivegallon batch you can count on BUNN tea brewers to brew perfect tea.

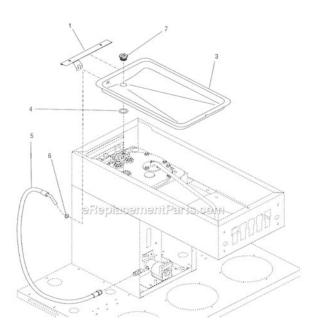


#### https://www.thebiketube.com/acros-3i-implant-restorative-manual

To calculate the overall star rating and percentage breakdown by star, we don't use a simple average. Instead, our system considers things like how recent a review is and if the reviewer bought the item on Amazon. It also analyzes reviews to verify trustworthiness. Please try again later. Sylvia Roland 4.0 out of 5 stars Now that we are using it, it is doing fine. We had to call the company to get someone to talk us through installation.I am in the process of returning the bunn.Once setup it is as simple as throwing a 3gallon tea bag in the filter basket, pressing the power button and then the satrt button. I KNOW the label said there was nothing serviceable by the consumer behind the back cover, but removing six screws and tightening one brass nut allowed me to use the unit for our meal that night rather than packing it back up. Of course I unplugged it first Dont think youll have this problem and I would recommend this unit highly!Since I was 1 day away from opening our new restaurant, I had replacement ordered. The guy who installed was not able to do another call for me that quick. The 2nd one showed up on day of opening. I got it installed on Saturday 1 day after it arrived. This one ended up leaking as well. The tech began to look at everything on both machines

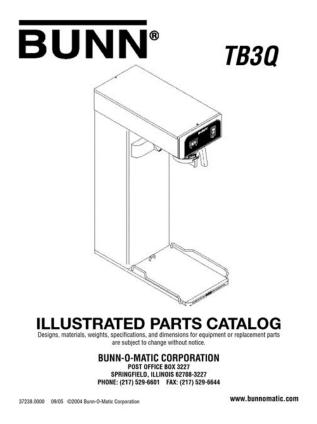
and noticed the valve where the hot water goes was not even screwed tightly. Instead it was just barely on both machines. He said it should have been more secure than that, but not all the way tight. ALL I HAVE TO SAY TO BUNN BE BETTER THAN THIS!!!! IF you stand behind your product so much you have to put a PRIDE STICKER in the machine, make dang sure its 100%. This tea brewer has a quick brew feature which creates shorter brewer cycles, and able to hold 3 gallons at once. The SplashGard funnel keeps hot liquid from the operators hands, and an adjustable steep time gives you control over flavor extraction. Product excluded from promotions and coupons. Note Image is a representation.

http://florentineholding.com/images/boston-subsat-7-manual.pdf



Actual product may vary based on model, size, and options selected. You must have JavaScript enabled in your browser to utilize the functionality of this website. Please call to check status. Please call to check status. There's nothing more refreshing than a big glass of iced tea, so make sure you have enough on hand for to quench even the hardiest thirst. Investing in a dedicated iced tea brewing system allows customers to get in, get their drink, and get on with their lives. Commercial iced tea makers typically come in three sizes three gallon, five gallon, or systems that have the ability to brew either three or five gallons. Simply choose the Curtis or Bunn iced tea maker that best fits the needs of your store, kitchen, or cafe, and start the summer season out right. Another feature to take into consideration is the operating functions. If you're looking for something more adjustable, however, you're in luck. Curtis and BUNN both currently offer iced tea makers which feature the ability to select brew size, as well as flavor profiles. The Curtis and BUNN Iced Tea Brewer take a little more training to use properly, but the payoff is a customizable batch of tea that will leave your customers smiling. You can simply remove the item from your cart. You have no obligation to purchase the product once you know the price. You can simply remove the item from your cart. Something went wrong.Learn more opens in a new window or tab This amount is subject to change until you make payment. For additional information, see the Global Shipping Program terms and conditions opens in a new window or tab This amount is subject to change until you make payment. If you reside in an EU member state besides UK, import VAT on this purchase is not recoverable. For additional information, see the Global Shipping Program terms and conditions opens in a new window or tab Delivery times may vary, especially during peak periods.

https://1866ilovejunk.com/images/boston-subsat-6-owners-manual.pdf



Learn more opens in a new window or tab Learn more opens in a new window or tab Learn more opens in a new window or tab Learn more opens in a new window or tab Learn more opens in a new window or tab Contact the seller opens in a new window or tab and request a postage method to your location. Please enter a valid postcode. Please enter a number less than or equal to 1. If you dont follow our item condition policy for returns, you may not receive a full refund. Refunds by law In Australia, consumers have a legal right to obtain a refund from a business if the goods purchased are faulty, not fit for purpose or dont match the sellers description. More information at returns. All Rights Reserved. User Agreement, Privacy, Cookies and AdChoice Norton Secured powered by Verisign. The company is committed to delivering the highest possible quality beverage in each cup through its complete line of dispensed beverage equipment including coffee brewers and grinders; liquid coffee dispensers, iced tea brewers; hot chocolate, granita, and juice machines; precise temperature water systems; water quality systems and paper filters. BUNN assures high quality products by adhering to strict guidelines at production plants. This dedication to guality resulted in an upgrade in the manufacturing facilities guality management registration through ISO 90012008. The global headquarters is located in Springfield, Illinois, USA, where the company strives for total customer satisfaction through superior equipment and unmatched customer service with support from plants and warehouses in five North American locations, as well as warehouses or offices in Mexico, Brazil, Germany, China and the United Kingdom. When it comes to Bunn equipment maintenance or repair look no further than Eichenauer Services can help. For over 65 years they have been offering affordable, courteous and professional Bunn equipment repair for their customers throughout Illinois.

As well as performing repairs on BunnOMatic equipment Eichenauer services is also a distributor of Bunn coffee, tea and other beverage equipment replacement parts. Eichenauer Services Inc.. View on Mobile. Something went wrong. View cart for details. All Rights Reserved. You will need to put the tea container in place, put the on off switch in the on position and push the start switch. This will need to be done 3 times total to fill the tank. Halfway threw the third cycle it should start to dispense from the spray head. You can now turn the thermostat all the way up.In other words, the cold water part of the brew cycle is separate from the hot water part of the cycle, if you put in less cold water, and want to keep you container filling to its current level, you would need to increase the

hot part of the brew cycle to make up for it, other wise it will brew less into your normal container. Hope that helps, and thank you. If your doing manual fill pour over the timer has nothing to do with that. If its plumbed with a water line, before you start changing your timer for the brew cycle, first try the easy fix which is unscrew the spray head. Take the cleaning spring tool and rotate it as you push it thru the tube you just unscrew the spray head from. As your pushing it thru it has two turns in it. Just rotate and push until you have gone thru the second one and then its clear to the water tank. Unfortunately this doesnt always get it unplugged. Where the tube goes into the water tank there is silicone hub on the part thats in the tank and it can keep some of the lime buildup from being removed. You will have to take the top off and remove the tube to clean it if that happenes. Dont forget to unplug it first. The other common spot for a restriction is where the water leaves the pan your pouring into. You need to remove the pan to get the spray tube out anyway so look also at the big nut that holds the pan onto the tank.sometimes the hole will plug in the center.

# https://www.zulfugar.nl/wp-content/plugins/formcraft/file-upload/server/content/files/1626d6af438bb 9---3g3mv-a4075-user-manual.pdf

Water does not heat. Water will run out if brew button pushed, but of course it is cold Try changing to a different coffee and see if the strength is better. Ive maintained the machine according to Bunns guidelines. Any suggestions The power is working, but should I be concerned about the flickering You can check for a bad connection by tuning a nearby radio receiver to no station in the AM band. If there is a bad connection causing this youll hear the sparking in time with the flickering on the radio. Flickering is a common effect seen with neon indicator lights when they age and does not affect the switch function at all, so can be safely ignored. You can get rebuild kits for the older ones or just replace the valveExamine it closely. If we plug and unplug it several times, it will work. If any of these have faulted that condition will arise. I suspect that the temperature sensor is sticking in the open position. If you remove the bottom cover while unplugged of course and lightly tap the sensor with your screwdriver it may remedy the issue for awhile but the initial cause of the problem will still exist. If the brewer is worth it you can replace the sensor otherwise it may just be cheaper to recycle it. Answer guestions, earn points and help others. Call us at 18002395152 Call 18002395152 For additional OEM parts and manuals visit partstown.ca MON FRI 730AM 700PM ET. All multicup coffeemaking machines water levels can be adjusted on all their machines. Bunn refers to altering the amount of water for pot of coffee as adjusting the brew level on the machine. Adjusting the brew level can be raised or lowered with a press of a button. See if the tank is filled to the recommended level for the model you have. If the machine has a water line attached, check the connections on the line to make sure it is supplying water as it should. This switch is located on the switchboardif needed, remove the back of the machine to access the switch.

Release the button as soon as the clicks are heard. If the button is pressed for two seconds after the click, the setting will not change. Each press of the button will increase the amount of water released by the coffeemaker by two seconds. This will change the amount only for this brewing. Press and hold the button until three clicks are heard and release. This will decrease the amount of water released. This will change the amount only from this brewing. Watch as the machine releases water. He is a mortgage specialist with over 12 years of experience as well as an expert in financing, credit, budgeting and real estate. Michael holds licenses in both real estate and life and health insurance. Show Comments. Pamasco cannot be responsible for the content within these manuals. BLOOMFIELD INTEGRITY Brewer Models 9003, 9010, 9012, 9016 Models 0412, 0443, 0471, 0472, 0482, 0420 Keep in mind that the manufacture may have more current manuals, may have deleted or changed the part numbers or contents within the manuals. Pamasco cannot be responsible for the content within these manuals.Pamasco cannot be responsible for the content within these manuals.Pamasco cannot be responsible for the content within these manuals.Pamasco cannot be responsible for the content within these manuals.Pamasco cannot be responsible for the content within these manuals.Pamasco cannot be responsible for the content within these manuals.Pamasco cannot be responsible for the content within these manuals.Pamasco cannot be responsible for the content within these manuals.Pamasco cannot be responsible for the content within these manuals.Pamasco cannot be responsible for the content within these manuals.Pamasco cannot be responsible for the content within these manuals.Pamasco cannot be responsible for the content within these manuals.Pamasco cannot be responsible for the content within these manuals.Pamasco cannot be responsible for the content within these manuals.Pamasco cannot be responsible for the content within these manuals.Pamasco cann

http://schlammatlas.de/en/node/15612